

Locations and Sales Contacts



XCAL TOOLS of Clare

314 E. 4th Street Clare, MI 48617 Ph: (989) 386-5376

XCAL TOOLS of Madisonville

3957 Anton Road Madisonville, KY 42431 Ph: (270) 825-BITS (2487)

XCAL TOOLS of South Point

235 Commerce Drive South Point, OH 45680 Ph: (740) 377-3354 Fax: (740) 377-3363

XCAL Industries


843 Lochgelly Road Oak Hill, WV 25901 Ph: (304) 469-4721 Fax: (304) 469-4750

XCAL TOOLS of Beckley

256 Industrial Drive Oak Hill, WV 25901 Ph: (304) 465-0651 Fax: (304) 465-5244

XCAL TOOLS of Bristol

15020 Industrial Park Road Bristol, VA 24202 Ph: (276) 644-3520 Fax: (276) 644-3523







These affiliates of JENNMAR, in collaboration with each other, can provide you with superior quality products and unmatched customer service. Our commitment to the customer is guided by three words; SAFETY, SERVICE, and INNOVATION. It's these words that form the foundation of our business. It's who we are.



Table of Contents



TRENCHING	TRG75	17
Caulaida Tina	B25HN45	14-17
Carbide Tips8 The Hybrid Difference9	B25H45	14-17
Accessories	B25H50S	16-17
Accessories20	B25H50L	16-17
18MM		
TB0110	38X30MM	
TB0310	TX23	18
TB7310	TX39	18
B18L4510	TX74	18
B18H4510	TX75	18
B18HT4510	TX76	18
510111 10	TXF20	19
19MM	TXF39	19
TC403L 11	TXF56	19
TC403	TXF74	19
TC473	TXF74P	
	TXF75	
B19L45	TXF76	
B19H45	TXF78	
B19HT4511	TXV74	
22MM	TXV74P	
22MM	TXV75	
TJ40112	TXV76	
TJ40312	TXV78	
TJ47412	TX39K	
TJ401L13	TX75K	
TJ403L13	TX76K	
TJ474L13	TXF20K	
TJ486L		
B22NR4512-13	TXF39K	
B22H4512-13	TXF74K	
B22HT4512-13	TXF74KP	
	TXF75K	
25MM	TXF76K	
	TXF78K	
DR3514	TXV74KP	
DR7314	TXV75K	
DR74	TXV76K	
DR7514	TXV78K	
DRW7315	B38H50S	
DRW7415	B38H50L	
DRW7515	B38HD50S	
DRW7615	B38HD50L	20-24
TR7416		
TR7516	TAMCO TOOLS	
TR7616	Boom Mounted Demo Steel	27
TRG7417		

Carbide Tips

We are an ISO 9001 certified facility that offers a wide range of carbide tips to match the various challenges that you might face. Producing over fifty grades of cemented carbide and the ability to create new ones, we can find a carbide grade to meet your needs. Our versatility helps us to check and respond easily to evolving conditions and customer needs. All of our tips provide superb penetration and maximum productivity – regardless of whether you work in soft, medium-hard or extremely hard and demanding conditions.





The Hybrid Difference

XCAL TOOLS hybrid design gives you a blend of the efficient cutting characteristics of our CAP designs, combined with the durability and long life of a plug tip. Our design provides excellent penetration while retaining maximum strength, shear resistance and durability in challenging conditions, improves safety, efficiency and working conditions—leading to increased performance, productivity and lowered production costs.







=



Cap Carbide Tips

For superior penetration: the larger carbide shoulder provides excellent protection against steel wash.

Insert Carbide Tips

For high-impact conditions, or working with hard materials where steel wash is not an issue.

The Hybrid Carbide Tip

The tapered bottom design provides more strength where it's needed most, helping to prevent carbide fracture.



Cap Carbide Tips

Valve seat carbide tips are preferred over flat bottom tips providing a stronger bond between the carbide and steel giving more stability and support in highly abrasive conditions.



Insert Carbide Tips

Insert carbide tips are best for penetration applications where steel wash is not an issue. These tips provide a strong bond between carbide and steel giving more stability and support proving ideal for use in hard, high-impact conditions.



Hybrid Carbide Tips

Hybrid tips were developed for all cutting requirements - no matter how tough. You won't need to switch tools when your conditions change.



Wide-Top Carbide Tips

Wide-Top tip combines the abrasive resistance of a cap tip with the impact resistance of a plug tip to maximise strength and steel support for ultimate durability in the most challenging conditions.







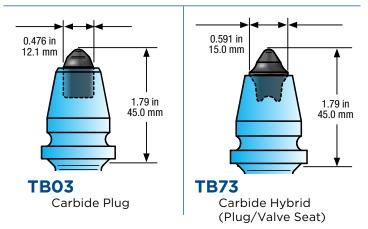
- Standard body design
- Used for small Chain Trenchers and Rock Wheels
- Puller groove for easy tool removal
- Interchangeable series offers flexibly


Tool Part Number	Shank (in, mm)	Shoulder (in, mm)	Tip Diameter (in, mm)	Gauge (in, mm)	Pieces per Box	Pieces per Pallet
TB01	0.72 in 18.0 mm	1.0 in 25.4 mm	0.638 in 16.0 mm	1.79 in 45.0 mm	65	3900
TB03	0.72 in 18.0 mm	1.0 in 25.4 mm	0.476 in 12.1 mm	1.79 in 45.0 mm	65	3900
TB73	0.72 in 18.0 mm	1.0 in 25.4 mm	0.591 in 15.0 mm	1.79 in 45.0 mm	65	3900

Block Part Number	Bore Hole Diameter (in, mm)	Width (in, mm)	Angle (degrees)	Internal Groove	Pieces per Box	Pieces per Pallet
B18L45	.750 in 19.05 mm	1.375 in 34.9 mm	45°	Yes	35	2100
B18H45	.750 in 19.05 mm	1.625 in 41.28 mm	45°	Yes	35	2100
B18HT45	.750 in 19.05 mm	1.654 in 42.0 mm	45°	Yes	20	900



Carbide Valve Seat Cap







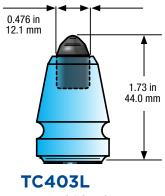


Features:

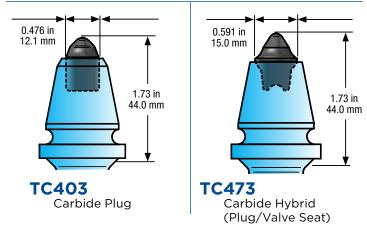
- Standard body design
- Used for small Chain Trenchers and Rock Wheels
- Puller groove for easy tool removal
- Offered with a Wedding Band or Sleeve retainer


Tool Part Number	Shank (in, mm)	Shoulder (in, mm)	Tip Diameter (in, mm)	Gauge (in, mm)	Pieces per Box	Pieces per Pallet
TC403L	0.74 in 19.0 mm	1.06 in 27.0 mm	0.476 in 12.1 mm	1.73 in 44.0 mm	65	3900
TC403	0.74 in 19.0 mm	1.25 in 31.75 mm	0.476 in 12.1 mm	1.73 in 44.0 mm	65	3900
TC473	0.74 in 19.0 mm	1.25 in 31.75 mm	0.591 in 15.0 mm	1.73 in 44.0 mm	65	3900

Block Part Number	Bore Hole Diameter (in, mm)	Width (in, mm)	Angle (degrees)	Internal Groove	Pieces per Box	Pieces per Pallet
B19L45	.782 in 19.87 mm	1.375 in 34.9 mm	45°	Yes	35	2100
B19H45	.782 in 19.87 mm	1.624 in 41.28 mm	45°	Yes	35	2100
B19HT45	.782 in 19.87 mm	1.654 in 42.0 mm	45°	Yes	20	900



Carbide Plug











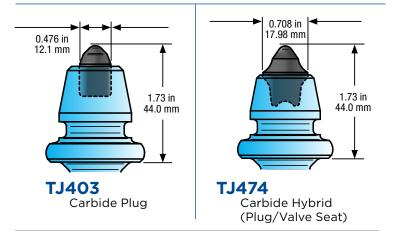
- Bumped sleeve for improved retention
- Puller Groove to aid in extraction
- Interchangeable series offers flexibly


Tool Part Number	Shank (in, mm)	Shoulder (in, mm)	Tip Diameter (in, mm)	Gauge (in, mm)	Pieces per Box	Pieces per Pallet
TJ401	0.86 in 22.0 mm	1.5 in 38.1 mm	0.638 in 16.0 mm	1.73 in 44.0 mm	50	3000
TJ403	0.86 in 22.0 mm	1.5 in 38.1 mm	0.476 in 12.1 mm	1.73 in 44.0 mm	50	3000
TJ474	0.86 in 22.0 mm	1.5 in 38.1 mm	0.708 in 17.98 mm	1.73 in 44.0 mm	50	3000

Block Part Number	Bore Hole Diameter (in, mm)	Width (in, mm)	Angle (degrees)	Internal Groove	Pieces per Box	Pieces per Pallet
B22NR45	0.885 in 22.48 mm	1.512 in 38.4 mm	45°	Yes	35	2100
B22H45	0.885 in 22.48 mm	1.625 in 47.3 mm	45°	Yes	35	2100
B22HT45	0.885 in 22.48 mm	1.625 in 47.3 mm	45°	Yes	35	2100



Carbide Valve Seat Cap







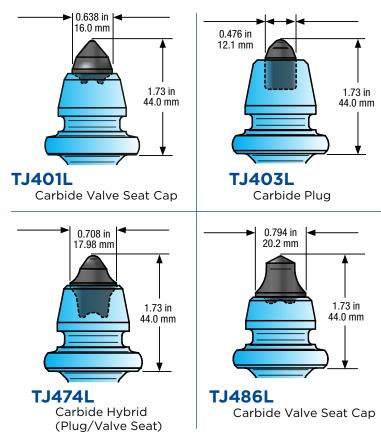





- Offered in a wide range of tips for impact and highly abrasive material
- Puller Groove to aid in extraction
- Interchangeable series offers flexibly

Tool Part Number	Shank (in, mm)	Shoulder (in, mm)	Tip Diameter (in, mm)	Gauge (in, mm)	Pieces per Box	Pieces per Pallet
TJ401L	0.86 in 22.0 mm	1.5 in 38.1 mm	0.638 in 16.0 mm	1.73 in 44.0 mm	50	3000
TJ403L	0.86 in 22.0 mm	1.5 in 38.1 mm	0.476 in 12.1 mm	1.73 in 44.0 mm	50	3000
TJ474L	0.86 in 22.0 mm	1.5 in 38.1 mm	0.708 in 17.98 mm	1.73 in 44.0 mm	50	3000
TJ486L	0.86 in 22.0 mm	1.5 in 38.1 mm	0.794 in 20.2 mm	1.73 in 44.0 mm	50	3000

Block Part Number	Bore Hole Diameter (in, mm)	Width (in, mm)	Angle (degrees)	Internal Groove	Pieces per Box	Pieces per Pallet
B22NR45	0.885 in 22.48 mm	1.512 in 38.4 mm	45°	Yes	35	2100
B22H45	0.885 in 22.48 mm	1.625 in 47.3 mm	45°	Yes	35	2100
B22HT45	0.885 in 22.48 mm	1.625 in 47.3 mm	45°	Yes	35	2100





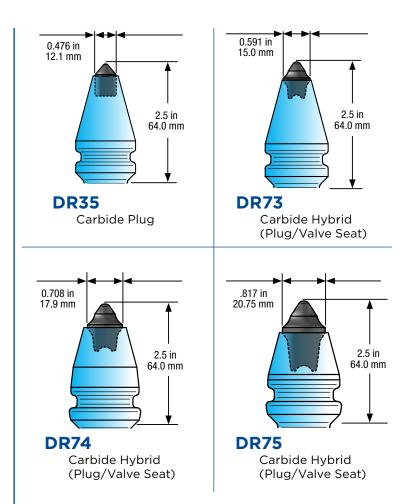


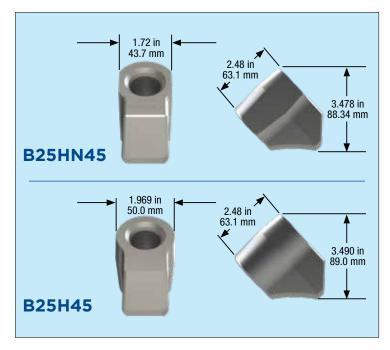


- Sharp nose for increased penetration
- Offered in a Hybrid tip, or Plug tip for impact and highly abrasive material
- Interchangeable series offers flexibly

Tool Part Number	Shank (in, mm)	Shoulder (in, mm)	Tip Diameter (in, mm)	Gauge (in, mm)	Pieces per Box	Pieces per Pallet
DR35	1.0 in 25.0 mm	1.5 in 38.1 mm	0.476 in 12.1 mm	2.5 in 64.0 mm	35	2100
DR73	1.0 in 25.0 mm	1.5 in 38.1 mm	0.591 in 15.0 mm	2.5 in 64.0 mm	35	2100
DR74	1.0 in 25.0 mm	1.5 in 38.1 mm	0.708 in 17.9 mm	2.5 in 64.0 mm	35	2100
DR75	1.0 in 25.0 mm	1.5 in 38.1 mm	.817 in 20.75 mm	2.5 in 64.0 mm	35	2100

Block Part Number	Bore Hole Diameter (in, mm)	Width (in, mm)	Angle (degrees)	Internal Groove	Pieces per Box	Pieces per Pallet
B25HN45	1.012 in 25.71 mm	1.72 in 43.7 mm	45°	Yes	15	900
B25H45	1.012 in 25.71 mm	1.969 in 50.0 mm	45°	Yes	8	480





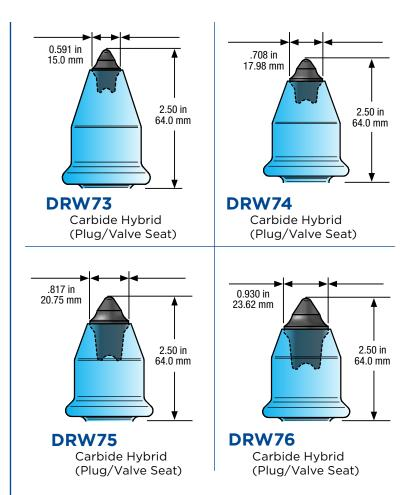


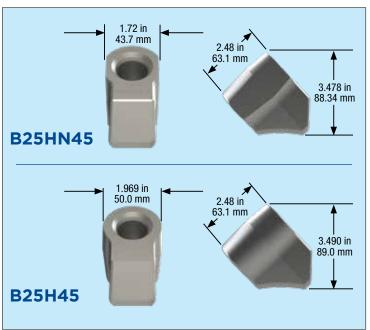


- Wide-flare shoulder provides maximum block and bore protection
- Offered in a Hybrid tip or Wide-Top tip for impact and highly abrasive material
- Interchangeable series offers flexibly

Tool Part Number	Shank (in, mm)	Shoulder (in, mm)	Tip Diameter (in, mm)	Gauge (in, mm)	Pieces per Box	Pieces per Pallet
DRW73	1.0 in 25 mm	1.84 in 46.7 mm	0.591 in 15.0 mm	2.50 in 64.0 mm	25	1500
DRW74	1.0 in 25 mm	1.84 in 46.7 mm	.708 in 17.98 mm	2.50 in 64.0 mm	25	1500
DRW75	1.0 in 25 mm	1.84 in 46.7 mm	.817 in 20.75 mm	2.50 in 64.0 mm	25	1500
DRW76	1.0 in 25 mm	1.84 in 46.7 mm	0.930 in 23.62 mm	2.50 in 64.0 mm	25	1500

Block Part Number	Bore Hole Diameter (in, mm)	Width (in, mm)	Angle (degrees)	Internal Groove	Pieces per Box	Pieces per Pallet
B25HN45	1.012 in 25.71 mm	1.72 in 43.7 mm	45°	Yes	15	900
B25H45	1.012 in 25.71 mm	1.969 in 50.0 mm	45°	Yes	8	480





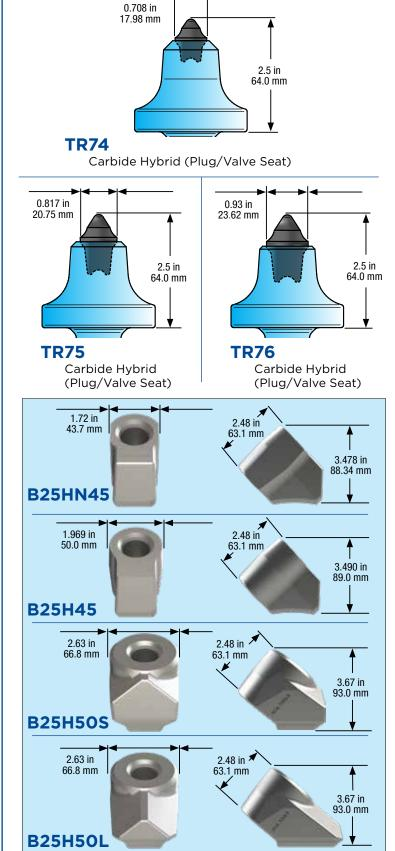




- Standard body design 2.5 in/64.0 mm gauge
- Wide-flare shoulder provides maximum block and face protection
- Design evenly distributes impact loads through tool shoulder

Tool Part Number	Shank (in, mm)	Width (in, mm)	Tip Diameter (in, mm)	Gauge (in, mm)	Pieces per Box	Pieces per Pallet
TR74	1.0 in 25.0 mm	2.5 in 64.0 mm	0.708 in 17.98 mm	2.5 in 64.0 mm	15	900
TR75	1.0 in 25.0 mm	2.5 in 64.0 mm	0.817 in 20.75 mm	2.5 in 64.0 mm	15	900
TR76	1.0 in 25.0 mm	2.5 in 64.0 mm	0.93 in 23.62 mm	2.5 in 64.0 mm	15	900

Block Part Number	Bore Hole Diameter (in, mm)	Width (in, mm)	Angle (degrees)	Internal Groove	Pieces per Box	Pieces per Pallet
B25HN45	1.012 in 25.71 mm	1.72 in 43.7 mm	45°	Yes	15	900
B25H45	1.012 in 25.71 mm	1.969 in 50.0 mm	45°	Yes	8	480
B25H50S	1.012 in 25.71 mm	2.63 in 66.8 mm	50°	Yes	6	360
B25H50L	1.012 in 25.71 mm	2.63 in 66.8 mm	50°	Yes	6	360

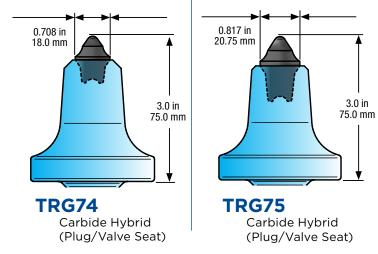


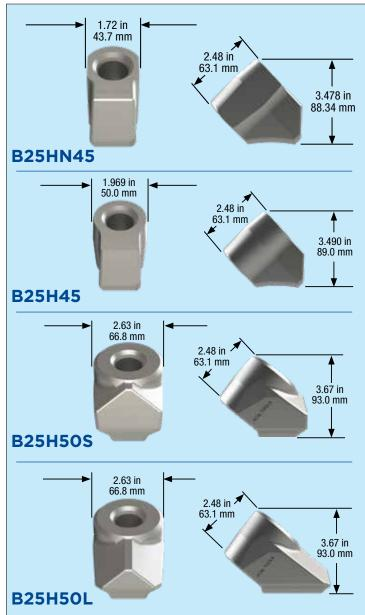


- Standard body design 3 in/75 mm gauge
- Wide-flare shoulder provides maximum block and face protection
- Design evenly distributes impact loads through tool shoulder

Tool Part Number	Shank (in, mm)	Shoulder (in, mm)	Tip Diameter (in, mm) Gauge (in, mm)		Pieces per Box	Pieces per Pallet
TRG74	1.0 in 25.0 mm	2.5 in 64.0 mm	0.708 in 18.0 mm	3.0 in 75.0 mm	15	900
TRG75	1.0 in 25.0 mm	2.5 in 64.0 mm	0.817 in 20.75 mm	3.0 in 75.0 mm	15	900

Block Part Number	Bore Hole Diameter (in, mm)	Width (in, mm)	Angle (degrees)	Internal Groove	Pieces per Box	Pieces per Pallet
B25HN45	1.012 in 25.71 mm	1.72 in 43.7 mm	45°	Yes	15	900
B25H45	1.012 in 25.71 mm	1.969 in 50.0 mm	45°	Yes	8	480
B25H50S	1.012 in 25.71 mm	2.63 in 66.8 mm	50°	Yes	6	360
B25H50L	1.012 in 25.71 mm	2.63 in 66.8 mm	50°	Yes	6	360







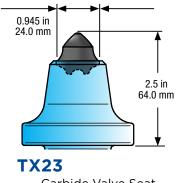


Features:

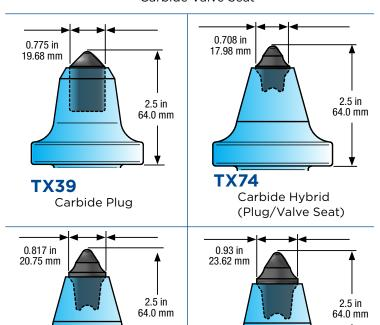
- Standard body design 2.5 in/64.0 mm gauge
- Wide-flare shoulder provides maximum block and face protection
- Step-shank design for improved strength

Tool Part Number	Shank (in, mm)	Shoulder (in, mm)			Pieces per Box	Pieces per Pallet
TX23	1.5 in 30.0 mm	2.5 in 64.0 mm	0.945 in 24.0 mm	2.5 in 64.0 mm	10	600
TX39	1.5 in 30.0 mm	2.5 in 64.0 mm	0.775 in 19.68 mm	2.5 in 64.0 mm	10	600
TX74	1.5 in 30.0 mm	2.5 in 64.0 mm	0.708 in 17.98 mm	2.5 in 64.0 mm	10	600
TX75	1.5 in 30.0 mm	2.5 in 64.0 mm	0.817 in 20.75 mm	2.5 in 64.0 mm	10	600
TX76	1.5 in 30.0 mm	2.5 in 64.0 mm	0.93 in 23.62 mm	2.5 in 64.0 mm	10	600

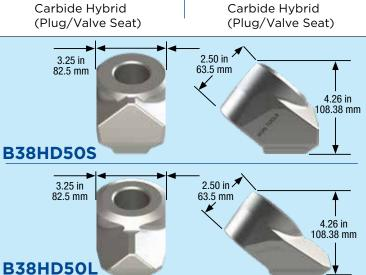
Block Part Number	Bore Hole Diameter (in, mm)	Width (in, mm)	Angle (degrees)	Internal Groove	Pieces per Box	Pieces per Pallet
B38HD50S	1.50 in 38.23 mm	3.25 in 82.5 mm	50°	Yes	8	480
B38HD50L	1.50 in 38.23 mm	3.25 in 82.5 mm	50°	Yes	8	480



Carbide Valve Seat



TX75 Carbide Hybrid



TX76



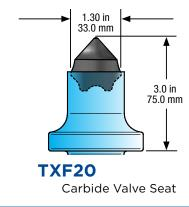


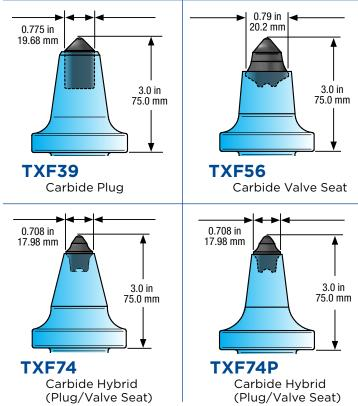



- Standard body design 3 in/75 mm gauge
- Wide-flare shoulder provides maximum block and face protection
- Step-shank design for improved strength

Tool Part Number	Shank (in, mm)	Shoulder (in, mm)	Tip Diameter (in, mm)	Gauge (in, mm)	Pieces per Box	Pieces per Pallet
TXF20	1.5 in 30.0 mm	2.5 in 64.0 mm	1.30 in 33.0 mm	3.0 in 75.0 mm	10	600
TXF39	1.5 in 30.0 mm	2.5 in 64.0 mm	0.775 in 19.68 mm	3.0 in 75.0 mm	10	600
TXF56	1.5 in 30.0 mm	2.5 in 64.0 mm	0.79 in 20.2 mm	3.0 in 75.0 mm	10	600
TXF74	1.5 in 30.0 mm	2.5 in 64.0 mm	0.708 in 17.98 mm	3.0 in 75.0 mm	10	600
TXF74P	1.5 in 30.0 mm	2.5 in 64.0 mm	0.708 in 17.98 mm	3.0 in 75.0 mm	10	600

Block Part Number	Bore Hole Diameter (in, mm)	Width (in, mm)	Angle (degrees)	Internal Groove	Pieces per Box	Pieces per Pallet
B38HD50S	1.50 in 38.23 mm	3.25 in 82.5 mm	50°	Yes	8	480
B38HD50L	1.50 in 38.23 mm	3.25 in 82.5 mm	50°	Yes	8	480











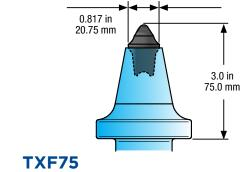


Features:

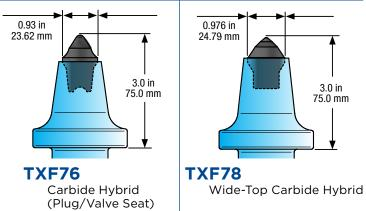
- Standard body design 3 in/75 mm gauge
- Narrow body for efficient penetration
- Wide-flare shoulder provides maximum block and face protection
- Step-shank design for improved strength

Tool Part Number	Shank (in, mm)	Shoulder (in, mm)	Tip Diameter (in, mm)	Gauge (in, mm)	Pieces per Box	Pieces per Pallet
TXF75	1.5 in 30.0 mm	2.5 in 64.0 mm	0.817 in 20.75 mm	3.0 in 75.0 mm	10	600
TXF76	1.5 in 30.0 mm	2.5 in 64.0 mm	0.93 in 23.62 mm	3.0 in 75.0 mm	10	600
TXF78	1.5 in 30.0 mm	2.5 in 64.0 mm	0.976 in 24.79 mm	3.0 in 75.0 mm	10	600

Block Part Number	Bore Hole Diameter (in, mm)	Width (in, mm)	Angle (degrees)	Internal Groove	Pieces per Box	Pieces per Pallet
B38H50S	1.50 in 38.23 mm	2.630 in 66.8 mm	50°	Yes	12	480
B38H50L	1.50 in 38.23 mm	2.630 in 66.8 mm	50°	Yes	8	480
B38HD50S	1.50 in 38.23 mm	3.25 in 82.5 mm	50°	Yes	8	480
B38HD50L	1.50 in 38.23 mm	3.25 in 82.5 mm	50°	Yes	8	480



Carbide Hybrid (Plug/Valve Seat)





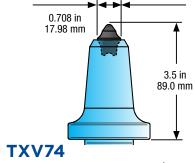




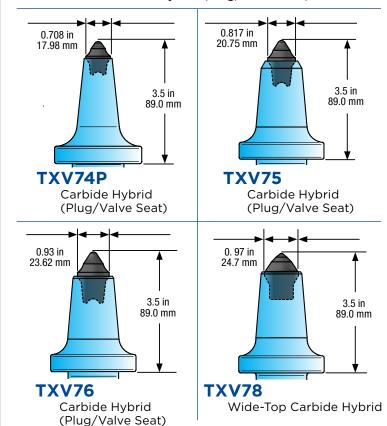
Features:


- Standard body design 3.5 in/89 mm gauge
- Narrow body for efficient penetration
- Wide-flare shoulder provides maximum block and face protection
- Step-shank design for improved strength

Tool Part Number	Shank (in, mm)		noulder n, mm)	Ti	ip Diameter (in, mm)	Gauge (in, mm)	Pieces per Box	Pieces per Pallet
TXV74	1.5 in 30.0 mm		2.5 in 34.0 mm		0.708 in 17.98 mm	3.5 in 89.0 mm	10	600
TXV74P	1.5 in 30.0 mm		2.5 in 64.0 mm		0.708 in 17.98 mm	3.5 in 89.0 mm	10	600
TXV75	1.5 in 30.0 mm		2.5 in 64.0 mm		0.817 in 20.75 mm	3.5 in 89.0 mm	10	600
TXV76	1.5 in 30.0 mm		2.5 in 64.0 mm		0.93 in 23.62 mm	3.5 in 89.0 mm	10	600
TXV78	1.5 in 30.0 mm		2.5 in 64.0 mm		0. 97 in 24.7 mm	3.5 in 89.0 mm	10	600
Block Part Number	Bore Hol Diamete (in, mm)	r	Width (in, mm)		Angle (degrees)	Internal Groove	Pieces per Box	Pieces per Pallet
B38HD50S	1.50 in 38.23 mr	n	3.25 in 82.5 mm		50°	Yes	8	480
B38HD50L	1.50 in 38.23 mr	n	3.25 in 82.5 mr		50°	Yes	8	480



Carbide Hybrid (Plug/Valve Seat)







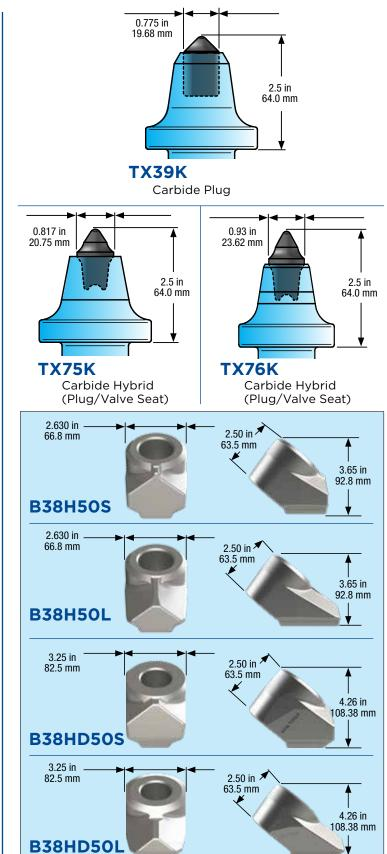




- Narrow body for efficient penetration
- Wide-flare shoulder provides maximum block and face protection
- Step-shank design for improved strength

Tool Part Number	Shank (in, mm)	Shoulder (in, mm)	Tip Diameter (in, mm)	Gauge (in, mm)	Pieces per Box	Pieces per Pallet
TX39K	1.5 in 30.0 mm	2.5 in 64.0 mm	0.775 in 19.68 mm	2.5 in 64.0 mm	10	600
TX75K	1.5 in 30.0 mm	2.5 in 64.0 mm	0.817 in 20.75 mm	2.5 in 64.0 mm	10	600
TX76K	1.5 in 30.0 mm	2.5 in 64.0 mm	0.93 in 23.62 mm	2.5 in 64.0 mm	10	600

Block Part Number	Bore Hole Diameter (in, mm)	Width (in, mm)	Angle (degrees)	Internal Groove	Pieces per Box	Pieces per Pallet
B38H50S	1.50 in 38.23 mm	2.630 in 66.8 mm	50°	Yes	8	480
B38H50L	1.50 in 38.23 mm	2.630 in 66.8 mm	50°	Yes	8	480
B38HD50S	1.50 in 38.23 mm	3.25 in 82.5 mm	50°	Yes	8	480
B38HD50L	1.50 in 38.23 mm	3.25 in 82.5 mm	50°	Yes	8	480





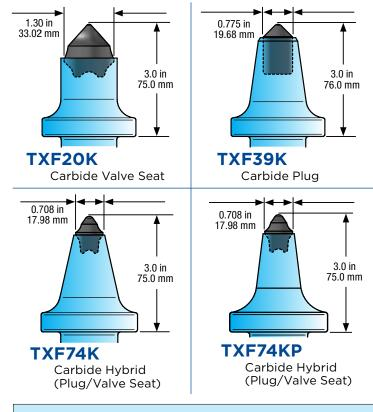




- Narrow body for efficient penetration
- Wide-flare shoulder provides maximum block and face protection
- Step-shank design for improved strength

Tool Part Number	Shank (in, mm)	Shoulder (in, mm)	Tip Diameter (in, mm)	Gauge (in, mm)	Pieces per Box	Pieces per Pallet
TXF20K	1.5 in 30.0 mm	2.5 in 64.0 mm	1.30 in 33.02 mm	3.0 in 75.0 mm	10	600
TXF39K	1.5 in 30.0 mm	2.5 in 64.0 mm	0.775 in 19.68 mm	3.0 in 76 .0 mm	10	600
TXF74K	1.5 in 30.0 mm	2.5 in 64.0 mm	0.708 in 17.98 mm	3.0 in 75.0 mm	10	600
TXF74KP	1.5 in 30.0 mm	2.5 in 64.0 mm	0.708 in 17.98 mm	3.0 in 75.0 mm	10	600

Block Part Number	Bore Hole Diameter (in, mm)	Width (in, mm)	Angle (degrees)	Internal Groove	Pieces per Box	Pieces per Pallet
B38H50S	1.50 in 38.23 mm	2.630 in 66.8 mm	50°	Yes	8	480
B38H50L	1.50 in 38.23 mm	2.630 in 66.8 mm	50°	Yes	8	480
B38HD50S	1.50 in 38.23 mm	3.25 in 82.5 mm	50°	Yes	8	480
B38HD50L	1.50 in 38.23 mm	3.25 in 82.5 mm	50°	Yes	8	480





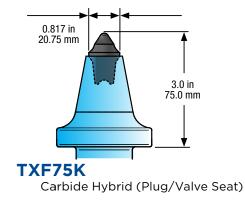


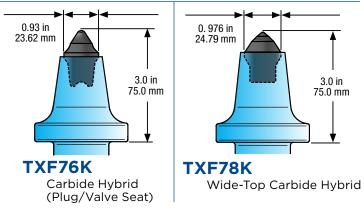


- Narrow body for efficient penetration
- Wide-flare shoulder provides maximum block and face protection
- Step-shank design for improved strength

Tool Part Number	Shank (in, mm)	Shoulder (in, mm)	Tip Diameter (in, mm)	Gauge (in, mm)	Pieces per Box	Pieces per Pallet
TXF75K	1.5 in 30.0 mm	2.5 in 64.0 mm	0.817 in 20.75 mm	3.0 in 75.0 mm	10	600
TXF76K	1.5 in 30.0 mm	2.5 in 64.0 mm	0.93 in 23.62 mm	3.0 in 75.0 mm	10	600
TXF78K	1.5 in 30.0 mm	2.5 in 64.0 mm	0. 976 in 24.79 mm	3.0 in 75.0 mm	10	600

Block Part Number	Bore Hole Diameter (in, mm)	Width (in, mm)	Angle (degrees)	Internal Groove	Pieces per Box	Pieces per Pallet
B38H50S	1.50 in 38.23 mm	2.630 in 66.8 mm	50°	Yes	8	480
B38H50L	1.50 in 38.23 mm	2.630 in 66.8 mm	50°	Yes	8	480
B38HD50S	1.50 in 38.23 mm	3.25 in 82.5 mm	50°	Yes	8	480
B38HD50L	1.50 in 38.23 mm	3.25 in 82.5 mm	50°	Yes	8	480











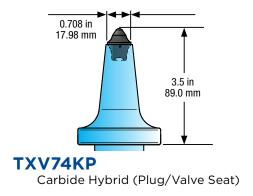


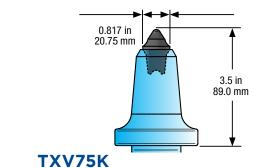
Features:

- Narrow body for efficient penetration
- Wide-flare shoulder provides maximum block and face protection
- Step-shank design for improved strength

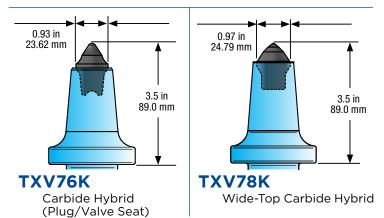
Tool Part Number	Shank (in, mm)	Shoulder (in, mm)	Tip Diameter (in, mm)	Gauge (in, mm)	Pieces per Box	Pieces per Pallet
TXV74KP	1.5 in 30.0 mm	2.5 in 64.0 mm	0.708 in 17.98 mm	3.5 in 89.0 mm	10	600
TXV75K	1.5 in 30.0 mm	2.5 in 64.0 mm	0.817 in 20.75 mm	3.5 in 89.0 mm	10	600
TXV76K	1.5 in 30.0 mm	2.5 in 64.0 mm	0.93 in 23.62 mm	3.5 in 89.0 mm	10	600
TXV78K	1.5 in 30.0 mm	2.5 in 64.0 mm	0.97 in 24.79 mm	3.5 in 89.0 mm	10	600


Block Part Number	Bore Hole Diameter (in, mm)	Width (in, mm)	Angle (degrees)	Internal Groove	Pieces per Box	Pieces per Pallet
B38HD50S	1.50 in 38.23 mm	3.25 in 82.5 mm	50°	Yes	8	480
B38HD50L	1.50 in 38.23 mm	3.25 in 82.5 mm	50°	Yes	8	480





Carbide Hybrid (Plug/Valve Seat)









Accessories



Curved Knock Out Punch with Handle

Tool remover with carbide tip for extended life

Part Number CKP **Product Code**



For removal of c-clip

Part Number CC25, CC30 Product Code(s)



Forked Puller

For removal of tools

Part Number FP19, FP22, FP25 Product Code(s)



Wedge Puller

For removal of shank tools with collars

Part Number W25 Product Code



Snap Ring Pliers

For removal of snap rings

Part Number SRP86/Rachet Snap Ring Pliers Product Code





AS PART OF THE XCAL TOOLS COMPANY, TAMCO PROUDLY OFFERS A FULL LINE OF AIR AND PNEUMATIC CONSTRUCTION TOOLS.

SCAN QR CODE FOR THE FULL CATALOG




Boom Mounted Demo Steel


TAMCO'S MOST POPULAR BRANDS

We currently stock the brands you rely on and offer a line of boom mounted demo tools for these manufacturers.

	BOOM MOUNTED DEMO TOOLS	STOCKED BRANDS
Allied	X	X
Atlas Copco/Epiroc	X	X
Bobcat/Melroe	X	X
СР	-	X
Husky/IPC	X	X
Indeco	X	Х
Kent/FRD	X	X
Magnum	X	X
NPK	X	X
Okada	X	X
Rammer	X	-
Stanley	X	-
Teledyne	X	-
Toku/Striker	X	х
Toro-Dingo	-	х
Tramac	X	X

		i				i
ATLAS COPCO/EPIROC	KENT/ FRD	NPK	CHICAGO PNEUMATIC	STRIKER/ TOKU	OKADA	вовсат
SB52	KF1/FX15	GH2	RX 3	TNB-2M	TOP35	HB680
SB102	KF2/FX25	GH3	RX 4	TNB-3M	TOP45	HB880
SBU160	KF3/KF3/FX35	GH4	RX 6	TNB-4M	TOP60	HB980
SB202/SBU220	KF4/FX45	GH6	RX 8	TNB-5M	TOP100	HB1180
PB210	KF5/FX55	GH9	RX 11	TNB-6E	TOP200	
SB302/SBU340	KF6/FX65	GH10	RX 25/26			•
SB452	KF12	GH12	RX 29			
SB552	KF19	GH15	RX 45/46		CALL FO	OR
MB500	KF27	GH18				
MB700	FX125				PRICIN	
MB750	FX175			-	MADE TO ORD	PER -
MB1000	FX275					
MB1200	FX375					
MB1500	FX475					
HB3000	-					
HB3600	-					







15020 INDUSTRIAL PARK ROAD BRISTOL, VA USA (276) 644-3520

www.xcaltools.com

